Decision Making: Applications in Management and Engineering Vol. 6, Issue 1, 2023, pp. 535-563. ISSN: 2560-6018 eISSN: 2620-0104 cross of DOI: https://doi.org/10.31181/dmame0318102022t

# NEW INTUITIONISTIC FUZZY PARAMETRIC DIVERGENCE MEASURES AND SCORE FUNCTION-BASED COCOSO METHOD FOR DECISION-MAKING PROBLEMS

# Dinesh Kumar Tripathi<sup>1</sup>, Santosh K. Nigam<sup>1</sup>, Pratibha Rani<sup>2\*</sup> and Abdul Raoof Shah<sup>3</sup>

<sup>1</sup> Department of Mathematics, Government College Satna, Madhya Pradesh, India
<sup>2</sup>Department of Engineering Mathematics, Koneru Lakshmaiah Education Foundation, Vaddeswaram, Andhra Pradesh, India
<sup>3</sup>Department of Statistics, Government Degree College, Pulwama, Jammu & Kashmir, India

Received: 7 July 2022; Accepted: 10 October 2022; Available online: 17 October 2022.

Original scientific paper

**Abstract:** The present study introduces a decision-making approach with the combined compromise solution (CoCoSo) under intuitionistic fuzzy sets (IFSs) named as the IF-CoCoSo method based on proposed divergence measures and score function. The aim of the presented approach is to obtain an effective solution for multi-criteria decision-making problems on IFSs context. In this line, a new procedure is presented to derive the criteria weights using generalized score function and parametric divergence measures of IFSs. To compute the criteria weight, a generalized score function and parametric divergence measures are developed on IFSs and discussed some interesting properties. Further, the presented approach is applied to rank and evaluate therapies for medical decision making problems, which demonstrates its applicability and feasibility. Finally, comparative and sensitivity analyses are discussed for validating the developed method.

**Key words**: Intuitionistic fuzzy sets, combined compromise solution, medical decision-making, divergence measure, score function.

\* Corresponding author.

dineshkumartripathi1980@gmail.com (D.K. Tripathi), nigamsantosh01@gmail.com (S.K. Nigam), pratibha138@gmail.com (P. Rani), raoofstat15@gmail.com (A.R. Shah)

### 1. Introduction

Healthcare decision-making is a multifaceted procedure which involves data processing, assessment of evidence, and application of relevant knowledge in order to choose the suitable interventions. Decision-making in healthcare is challenging for experts because of the high level of ambiguity, complexity of decisions, many tangible and intangible variables, and multiple objectives involved (Basile et al., 2022). For such decisions, "multi-criteria decision-making (MCDM)" approaches are appropriate. MCDM is defined as "an umbrella term to describe a collection of formal methods, which seek to take explicit account of numerous criteria in helping individuals or groups that explore decisions" (Thokala et al., 2016). In the process of healthcare MCDM, Lutz and Bowers (2000) confirmed the capability of patients in making decisions regarding what they want and need. On the other hand, patients' skills and knowledge might be too insufficient to make a significant contribution to final clinical results in the group decision making procedure(Lee and Lin, 2010). If the patient's circumstance and viewpoints are considered well, it will be clear that their judgments are essentially inaccurate, involving lots of uncertainties. Thus, the present paper applies "intuitionistic fuzzy sets (IFSs)" to capture inaccurate or ambiguous therapeutic information that may appear during medical decision-making analyses.

The "fuzzy sets (FSs)" established by Zadeh (1965) is very popular in the decisionmaking field (Bozanic et al., 2019; Bhattacharya et al., 2022; Torğul et al., 2022). Atanassov (1986) modified the FSs and developed the IFSs that is known as having both "non-membership function (NF)" and "membership function (MF)". The IFS has made available mathematical framework of a higher efficiency in managing the situations in which the "decision-expert (DE)" is of two minds at the same moment whether to approve a certain decision or not. Lot of topics concerning decision making with IFSs have been considered (Stanujkić and Karabašević, 2018; Kumari and Mishra, 2020; Son et al., 2020; Kushwaha et al., 2020; Rahman, 2022; Hezam et al., 2022). "Intuitionistic fuzzy numbers (IFNs)" have been ranked in many situations through their conversion into representative crisp values (Yager, 2004). In case of IFNs, the representative crisp values are noted as score degrees and accuracy degrees. A score function of IFSs was developed by Chen and Tan (1994) using the MF and NF. After that, Hong and Choi (2000) made an improvement on this function through adding an accuracy function to it. Furthermore, in (Wang and Chen, 2018; Zeng et al., 2019), authors have offerred other functions to rank IFNs.

Scholars made use of the divergence measure for the purpose of assessing the discrimination degree between objects. Pal (1993) was a pioneer in the fuzzy divergence measure. Then, the idea of integrating divergence measure with IFSs was introduced by Vlachos and Sergiadis (2007); they used it in segmentation of images, diagnosis of diseases, and recognition of patterns. In recent years, a numerous of divergence measures have been discussed by numerous researchers (Montes et al., 2015; Ansari et al., 2018; Xiao, 2019; Arora & Naithani, 2022). Although, the previous studies have focused on different divergence measures of IFSs, they have not integrated DE preferences with the measure. Additionally, the extant measure is in a linear order; thus, it gives no precise nature of the alternative. As a result, the present study keeps the efficiency and flexibility criteria of IFSs and proposes an innovative generalized parametric directed divergence measure that is capable of measuring the fuzziness of a set. To this end, a divergence measure of order  $\alpha$  and  $\beta$  is offered to give higher reliability and flexibility to DEs for various values of these parameters. The formulations of such measures are done by taking the convex linear combinations of MFs between two IFSs. On the basis of such representations, a number of desirable

properties of these measures are examined. It is analyzed that the existing divergence measures are distinct cases of the proposed measure; as a result, the proposed measure is with a higher suitability and generalizability.

Recent years, numerous MCDA approaches such as "technique for order of preference by similarity to ideal solution (TOPSIS)", "visekriterijumska optimizacija i kompromisno resenje (VIKOR)", "complex proportional assessment (COPRAS)", "weighted aggregated sum product assessment (WASPAS)", "evaluation based on distance from average solution (EDAS)" and others have been commenced to cope the realistic MCDA problems. While employing these approaches in solving MCDA problems, the ranking outcomes produced by the TOPSIS, VIKOR, COPRAS, WASPAS and EDAS may alter significantly in accordance with the variation of weight distributions of attributes (Batool et al., 2021; Rudnik et al., 2021, Mishra et al., 2022b,c). Alternatively, the dependability and permanence of the outcomes obtained by these approaches are inadequate (Wen et al., 2019). To conquer this inadequacy, Yazdani et al. (Yazdani et al., 2019a) presented an MCDA method, named as CoCoSo model, which unites the aggregation of compromise value with different models to find a "compromise solution (CS)". The CoCoSo model is a combination of "weighted sum model (WSM)" and "exponentially weighted product model (EWPM)". Yazdani et al. (2019b) gave an integrated tool with the "decision making trial and evaluation laboratory (DEMATEL)" and "best-worst method (BWM)" with CoCoSo method to choose suitable supplier. Rani and Mishra (2020) presented a CoCoSo model for the evaluation of "sustainable waste electrical and electronics equipment (SWEEE)" recycling partner with "single-valued neutrosophic sets (SVNSs)". Tavana et al. (2021) combined the fuzzy BWM and CoCoSo methods with Bonferroni functions for assessing and prioritizing the suppliers in reverse supply chains. Mishra and Rani (2021) designed a model by combining the CoCoSo and CRITIC approaches under the context of SVNSs to solve the 3PRLPs assessment problem. Bai et al. (2022) discussed a new decision-making methodology based on the q-rung orthopair fuzzy SWARA and CoCoSo methods to assess the "sustainable circular supply chain (SCSC)" risks in manufacturing firm. Narang et al. (2022) studied an integrated decision support system based on generalized heronian operator and CoCoSo method, and applied for portfolio analysis. Mishra et al. (2022a) combined the Archimedean copula operator with the CoCoSo model for the assessment of smart cities to adopt "internet of things barriers (IoTBs)" on "Fermatean fuzzy sets (FFSs)".

Accordingly, the present study has a three-folded objective. First, a new method proposes to select, rank and evaluate the significant therapy for patients based on multiple criteria. Second, a novel MCDM method is developed based on the CoCoSo and IFSs named as IF-CoCoSo approach. Recently, Yazdani et al. (2019a) introduced the novel CoCoSo approach with the aid of some aggregation strategies. The use of the CoCoSo is limited within the context of IFSs. Thus, we present the CoCoSo to handle the medical decision making issues based on IFSs.

In summary, the current work has the following contributions:

- To propose an innovative "generalized score function (GSF)" and divergence measures to determine the criteria weights.
- To introduce an innovative GSF by considering the "hesitancy degree (HD)" that exists between the MF and NF of IFNs.
- To present two new parametric divergence measures of order  $\alpha$  and  $\beta$  represented as class of  $\alpha$  and ( $\alpha$ ,  $\beta$ ) for IFSs.
- To introduce an algorithm for IF-CoCoSo method based the CoCoSo approach and IFSs.

• To make clear how applicable and reliable is the proposed IF-CoCoSo approach, an application of therapy selection problem for patients is discussed.

The rest part of this study is presented in the following way: An extensive literature review on fuzzy MCDM approaches in healthcare sciences is provided in Section 2. Section 3 discusses the preliminaries related to the IFSs, new GSF and parametric divergence measures for IFSs. Section 4 introduces the IF-CoCoSo method with the GSF and parametric divergence measures. Section 5 discusses a case study for medical decision making using IFSs, which illustrates the feasibility of the proposed method. Section 5 shows the comparative and sensitivity analyses to illustrate the utility of the presented method. Section 7 focuses on the conclusion, limitations, and future recommendations.

# 2.Application of fuzzy MCDM models in medical problems

In the context of decision analysis, MCDM provides a systematic way for the assessment of options/cases/alternatives over a set of pre-determined selected criteria. IFSs have gained much interest from authors in medical MCDM. Szmidt & Kacprzyk (2004) provided an application of medical MCDM based on the distance measures between IFSs. Vlachos & Sergiadis (2007) attempted to extend the approach proposed by Szmidt & Kacprzyk (2001) through taking into consideration a new measure based on symmetric discrimination information. The two IFS-based applications developed in the biomedicine field are the classification of bacteria by Khatibi & Montazer (2009) and the medical image segmentation (Chaira, 2014). Nowadays, numerous MCDM methods are effectively employed to help medical MCDM in FSs and IFSs contexts. Hsieh et al. (2018) integrated "analytic hierarchy process (AHP)" and fuzzy TOPSIS to assess the important parameters of human errors in emergency sections. Honarbakhsh et al. (2018) employed the AHP to assess the "respiratory protection program (RPP)" in teaching hospitals under FSs. According to findings of the present study, the most proper option for ambulance location is road network. Xiao (2018) proposed a fuzzy MCDM called D-number to assess the "healthcare waste treatment (HWT)" technologies.

In addition various of previous studies used the classical MCDM method to evaluate the healthcare management topics, for example; a novel approach developed by Malekpoor et al. (2022) was on the basis of TOPSIS and "case based reasoning (CBR)" to optimize dose planning procedure for minimizing the concerning prostate cancer. Bahadori et al. (2018) integrated the "grey relational analysis (GRA)" and VIKOR models to assess the "quality control effectiveness (QCE)" in hospitals. Kirkire et al. (2018) introduced a model using the SEM-TOPSIS for prioritizing the risk factors of medical devices. Rani et al. (2020) presented the Pythagorean fuzzy-COPRAS approach to treat the "pharmacological therapy selection" for "type 2 diabetes (T2D)" problem. Liu et al. (2021) presented and ranked the "medical waste treatment technologies (MWTTs)" through the CoCoSo method on "Pythagorean fuzzy sets (PFSs)".

### 3. Concepts related to the proposed approach

This section firstly presents the basic concepts of IFSs and then proposes generalized score function and divergence measure under intuitionistic fuzzy environment.

### 3.1. Preliminaries

This section concentrates on the demonstration of the decision information based on IFSs. In the following step, this study focuses on the aggregation based on the IF-CoCoSo method.

In the FSs doctrine, the MF of an element is represented based on the interval number of [0, 1], whereas the NF essentially is complemented. Though, in concern, this hypothesis does not meet with human opinions. Hence, Atanassov (1986) defined the IFSs as follows:

**Definition 1.** Atanassov (1986) defined the mathematical form of an IFS 'S' on  $\Lambda = \{w_1, w_2, ..., w_t\}$  as

$$S = \left\{ \left\langle w_k, \ \mu_S(w_k), \ \nu_S(w_k) \right\rangle : w_k \in \Lambda \right\},\tag{1}$$

wherein  $\mu_S : \Lambda \to [0, 1]$  and  $\nu_S : \Lambda \to [0, 1]$  show the MF and NF of  $W_k$  to *S* in  $\Lambda$ , respectively, with the condition

$$0 \le \mu_{S}(w_{k}) \le 1, \ 0 \le \nu_{S}(w_{k}) \le 1, 0 \le \mu_{S}(w_{k}) + \nu_{S}(w_{k}) \le 1, \ \forall w_{k} \in \Lambda.$$

$$(2)$$

The intuitionistic index of an element  $w_k \in \Lambda$  to *S* is defined by

$$\pi_{s}\left(w_{k}\right) = 1 - \mu_{s}\left(w_{k}\right) - v_{s}\left(w_{k}\right) \text{ and } 0 \le \pi_{s}\left(w_{k}\right) \le 1, \forall w_{k} \in \Lambda$$

Next, Xu (2007) described this term  $\langle \mu_s(w_k), v_s(w_k) \rangle$  as an "intuitionistic fuzzy number (IFN)", denoted by  $\tau = (\mu_r, v_r)$ , which satisfies  $\mu_r, v_r \in [0,1]$  and  $0 \le \mu_r + v_r \le 1$ .

**Definition 2** (Xu, 2007). Consider  $\tau_k = (\mu_k, \nu_k)$ , j = 1, 2, ..., t be the IFNs. Then

$$\mathbb{S}(\tau_k) = (\mu_k - \nu_k) \text{ and } \hbar(\tau_k) = (\mu_k + \nu_k).$$
(3)

are the score and accuracy functions, respectively.

**Definition 3** (Xu, 2007). Let  $\tau_k = (\mu_k, \nu_k)$ , j = 1, 2, ..., t be the IFNs. Then the "intuitionistic fuzzy weighted average (IFWA)" and "intuitionistic fuzzy weighted geometric (IFWG)" operators are given by

$$IFWA_{\psi}(\tau_{1},\tau_{2},...,\tau_{t}) = \bigoplus_{k=1}^{t} w_{k} \tau_{k} = \left[1 - \prod_{k=1}^{t} (1 - \mu_{k})^{\psi_{k}}, \prod_{k=1}^{t} v_{k}^{w_{k}}\right],$$
(4)

$$IFWG_{\psi}(\tau_{1},\tau_{2},...,\tau_{t}) = \bigotimes_{k=1}^{t} w_{k} \tau_{k} = \left[\prod_{k=1}^{t} \mu_{k}^{\psi_{k}}, 1 - \prod_{k=1}^{t} (1 - \nu_{k})^{\psi_{k}}\right],$$
(5)

where  $\psi_k = (\psi_1, \psi_2, ..., \psi_t)^T$  is a weight vector of  $\tau_k, k = 1, 2, ..., t$  with  $\sum_{k=1}^t \psi_k = 1$  and  $\psi_k \in [0, 1]$ .

The divergence measure of IFSs is a tool for calculating the amount of difference between IFSs. Vlachos and Sergiadis (2007) firstly gave the formula for IF-divergence measure. Further, Montes et al. (2015) defined the new axiomatic definition of IFdivergence measure, which as

**Definition 4** (Montes et al., 2015). Let  $S, T \in IFSs(\Lambda)$ . Then  $J : IFSs(\Lambda) \times IFSs(\Lambda) \rightarrow \mathbb{R}$  is a divergence measure, if it fulfills the following postulates: (D1). J(S,T) = J(T,S);

(D1), (0,1) = 0 (1,0),

(D2). J(S,T)=0 if and only if S=T;

(D3).  $J(S \cap U, T \cap U) \leq J(S, T)$ , for every  $U \in IFS(\Lambda)$ ;

(D4).  $J(S \cup U, T \cup U) \leq J(S, T)$ , for every  $U \in IFS(\Lambda)$ .

### 3.2. Generalized score function and divergence measure under IFSs context

In the present section, a new generalized score function and divergence measures are introduced for IFSs.

#### 3.2.1. Generalized score function (GSF)

In this subsection, a new GSF is developed by taking the "hesitancy degree (HD)" between the MFs and NFs of IFNs.

**Definition 5.** Suppose  $\tau_k = (\mu_k, \nu_k), k = 1, 2, \dots, t$  be the IFNs. A GSF of an IFN is given by

$$\mathbb{S}^{*}(\tau_{k}) = \mu_{k} \left[ 1 + (\varepsilon_{1} + \varepsilon_{2})(1 - \mu_{k} - \nu_{k}) \right], \tag{6}$$

where  $\varepsilon_1 + \varepsilon_2 = 1$ ,  $\varepsilon_1, \varepsilon_2 > 0$  denotes the attitudinal behaviors of the proposed function, showing the degree of weighted average of the HD between the MF and NF of IFNs.

When  $\varepsilon_1 = \varepsilon_2 = \frac{1}{2}$ , the GSF is decreased to the score function proposed by Liu and Wang (2007).

**Theorem 1.** Let  $\tau_k = (\mu_k, \nu_k)$ , k = 1, 2 be two IFNs and  $\mathbb{S}^*(.)$  be a GSF. Then  $\mathbb{S}^*(.)$  holds the properties as follows:

(s1) For any IFN, 
$$\mathbb{S}^*(\tau_{\nu}) \in [0,1]$$
;

(s2) 
$$\mathbb{S}^*((0,1)) = 0$$
,  $\mathbb{S}^*((1,0)) = 1$ ;

(s3) If  $\mathbb{S}^*(\tau_1) > \mathbb{S}^*(\tau_2)$ , then  $\mathbb{S}^*(\tau_1^c) < \mathbb{S}^*(\tau_2^c)$ ;

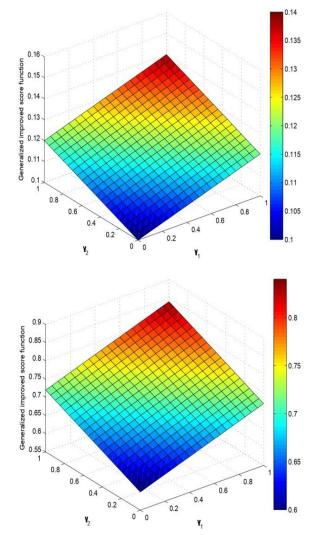
(s4) For a fuzzy subset  $\tau_k = (\mu_k, 1 - \mu_k), \mathbb{S}^*(\tau_k) = \mu_k;$ 

(s5) If 
$$(\mu_1 - \nu_1) - (\mu_2 - \nu_2) > 0$$
 and  $(\mu_1 + \nu_1) - (\mu_2 + \nu_2) > 0$ , then  $\mathbb{S}^*(\tau_1) > \mathbb{S}^*(\tau_2)$ 

;

(s6) If  $(\mu_1 - \nu_1) - (\mu_2 - \nu_2) < 0$  and  $(\mu_1 + \nu_1) - (\mu_2 + \nu_2) < 0$ , then  $\mathbb{S}^*(\tau_1) < \mathbb{S}^*(\tau_2)$ . **Proof:** The proof is omitted.

Figure 1 depicts the score value of  $\mathbb{S}^*(\tau_k)(\varepsilon_1 + \varepsilon_2 = 1, \varepsilon_1, \varepsilon_2 > 0)$  when  $(\mu_k, \nu_k) = (0.1, 0.7)$  and  $(\mu_k, \nu_k) = (0.6, 0.2)$ . The color of each point  $(\varepsilon_1, \varepsilon_2)$  on the simplex illustrates the entropy of the fixed IFNs. As the value of  $\varepsilon_1$  and  $\varepsilon_2$  become bigger, the value of  $\mathbb{S}^*(\tau_k)$  becomes bigger.



New intuitionistic fuzzy parametric divergence measures and score function-based...

**Figure 1.** GSF  $\mathbb{S}^*(\tau_k)$  with respect to parameters  $\varepsilon_1, \varepsilon_2 \in [0,1]$ , (a) when

 $(\mu_k, \nu_k) = (0.1, 0.7)$  (b) when  $(\mu_k, \nu_k) = (0.6, 0.2)$ 

### 3.2.2. Parametric divergence measures for IFSs

Here, we present two novel generalizable parametric divergence measures of order  $\alpha$  and  $\beta$  denoted as class of  $\alpha$  and  $(\alpha,\beta)$ . A number of favored properties are also taken into account.

Corresponding to the divergence measure introduced by Parkash and Kumar (2011), we introduce a parametric divergence measure as follows:

$$CE_{\alpha}(S,T) = \frac{1}{t((\alpha - 1/2)^{\ln 2} - 1)} \sum_{k=1}^{t} \left[ \mu_{S}(w_{k})(\alpha - 1/2)^{\ln\left(\frac{2\mu_{S}(w_{k})}{\mu_{S}(w_{k}) + \mu_{T}(w_{k})}\right)} \right]$$
(7)

541

$$+\nu_{s}(w_{k})(\alpha-1/2)^{\ln\left(\frac{2\nu_{s}(w_{k})}{\nu_{s}(w_{k})+\nu_{T}(w_{k})}\right)}+\pi_{s}(w_{k})(\alpha-1/2)^{\ln\left(\frac{2\pi_{s}(w_{k})}{\pi_{s}(w_{k})+\pi_{T}(w_{k})}\right)}-1\bigg],$$

where  $\alpha > \frac{1}{2}$  and  $\alpha \neq \frac{1}{2}$ .

Since Eq. (7) is not symmetric, we define the symmetric version as follows:  $J_{1}(S,T) = CE_{\alpha}(S || T) + CE_{\alpha}(T || S).$ 

(8)

Next, we introduce a Biparametric IF-divergence measure as

$$CE_{2}\left(S \parallel T\right) = \frac{1}{t\left(\left(\frac{\alpha-\beta}{2\beta}\right)^{\ln 2}-1\right)} \sum_{k=1}^{t} \left[\mu_{S}\left(w_{k}\right)\left(\frac{\alpha}{2\beta}-\frac{1}{2}\right)^{\ln\left(\frac{2\mu_{S}\left(w_{k}\right)}{\mu_{S}\left(w_{k}\right)+\mu_{T}\left(w_{k}\right)}\right)}\right]$$
(9)

$$+\nu_{S}\left(w_{k}\right)\left(\frac{\alpha}{2\beta}-\frac{1}{2}\right)^{\ln\left(\frac{2\nu_{S}\left(w_{k}\right)}{\nu_{S}\left(w_{k}\right)+\nu_{T}\left(w_{k}\right)}\right)}+\pi_{S}\left(w_{k}\right)\left(\frac{\alpha}{2\beta}-\frac{1}{2}\right)^{\ln\left(\frac{2\pi_{S}\left(w_{k}\right)}{\pi_{S}\left(w_{k}\right)+\pi_{T}\left(w_{k}\right)}\right)}-1\right],$$

where  $\alpha > \beta$  and  $\alpha \neq \beta$ .

Here, Eq. (9) is not symmetric. Thus, the symmetric measure is given by  $J_2(S,T) = CE_{\alpha}^{\beta}(S \parallel T) + CE_{\alpha}^{\beta}(T \parallel S).$ 

(10)

**Theorem 2.** Let  $S,T,U \in IFSs(\Lambda)$ . Then, the measure  $J_{\gamma}(S,T)$ ;  $\gamma = 1, 2$ , shown in Eqns. (8) and (10), satisfies.

(P1)  $J_{\gamma}(S,T) = J_{\gamma}(T,S),$ 

(P2)  $0 \le J_{\gamma}(S,T) \le 1$ ,  $J_{\gamma}(S,S^{c}) = 1$  if and only if  $S \in P(\Lambda)$ , where  $P(\Lambda)$  is the set of all crisp sets,

(P3)  $J_{\gamma}(S,T) = 0$  iff S = T, (P4)  $J_{\gamma}(S,T) = J_{\gamma}(S^{c},T^{c})$  and  $J_{\gamma}(S^{c},T) = J_{\gamma}(S,T^{c})$ , (P5)  $J_{\gamma}(S,T) \leq J_{\gamma}(S,U)$  and  $J_{\gamma}(T,U) \leq J_{\gamma}(S,U)$ , for  $S \subseteq T \subseteq U$ , (P6)  $J_{\gamma}(S \cup T, S \cap T) = J_{\gamma}(S,T)$ , (P7)  $J_{\gamma}(S \cup T,U) \leq J_{\gamma}(S,U) + J_{\gamma}(T,U)$ ,  $\forall U \in IFS(\Lambda)$ , (P8)  $J_{\gamma}(S \cap T,U) \leq J_{\gamma}(S,U) + J_{\gamma}(T,U)$ ,  $\forall U \in IFS(\Lambda)$ , (P9)  $J_{\gamma}(S \cap U,T \cap U) \leq J_{\gamma}(S,T)$  for every  $U \in IFS(\Lambda)$ ,

(P10)  $J_{\gamma}(S \cup U, T \cup U) \le J_{\gamma}(S, T)$  for every  $U \in IFS(\Lambda)$ .

**Proof:** Properties (P1) - (P4) and (P6) - (P8) are easily proved from the definition. Hence, we omit the proof.

(P5) Let  $S \subseteq T \subseteq U$ . Then  $\mu_S \leq \mu_T \leq \mu_U$  and  $\nu_S \geq \nu_T \geq \nu_U$ . It implies

$$|\mu_{s} - \mu_{T}| + |\nu_{s} - \nu_{T}| + |\pi_{s} - \pi_{T}| \le |\mu_{s} - \mu_{U}| + |\nu_{s} - \nu_{U}| + |\pi_{s} - \pi_{U}|,$$
  
$$|\mu_{T} - \mu_{U}| + |\nu_{T} - \nu_{U}| + |\pi_{T} - \pi_{U}| \le |\mu_{s} - \mu_{U}| + |\nu_{s} - \nu_{U}| + |\pi_{s} - \pi_{U}|,$$

therefore,  $J_{\gamma}(S,T) \leq J_{\gamma}(S,U)$  and  $J_{\gamma}(T,U) \leq J_{\gamma}(S,U)$ .

New intuitionistic fuzzy parametric divergence measures and score function-based... To prove (P9) and (P10), the fixed set  $\Lambda$  is partitioned into 8 subsets as follows:  $\Lambda = \{w_k \in \Lambda \mid S(w_k) \leq T(w_k) = U(w_k)\} \cup \{w_k \in \Lambda \mid S(w_k) = U(w_k) \leq T(w_k)\}$   $\cup \{w_k \in \Lambda \mid S(w_k) \leq T(w_k) < U(w_k)\} \cup \{w_k \in \Lambda \mid S(w_k) \leq U(w_k) < T(w_k)\}$   $\cup \{w_k \in \Lambda \mid T(w_k) < S(w_k) \leq U(w_k)\} \cup \{w_k \in \Lambda \mid T(w_k) \leq U(w_k) < S(w_k)\}$   $\cup \{w_k \in \Lambda \mid U(w_k) < S(w_k) \leq T(w_k)\} \cup \{w_k \in \Lambda \mid U(w_k) < T(w_k) < S(w_k)\}$ which are indicated by  $\Psi_1, \Psi_2, ..., \Psi_8$ . Based on Montes et al. (2015), for each

 $\Psi_{j}; j = 1, 2, ..., 8, \quad \text{we} \quad \text{have} \quad |(S \cup U)(w_{k}) - (T \cup U)(w_{k})| \le |S(w_{k}) - T(w_{k})| \quad \text{and}$  $|(S \cap U)(w_{k}) - (T \cap U)(w_{k})| \le |S(w_{k}) - T(w_{k})|.$ 

Thus, from (P5), we get  $J_{\gamma}(S \cap U, T \cap U) \leq J_{\gamma}(S, T)$  and  $J_{\gamma}(S \cup U, T \cup U) \leq J_{\gamma}(S, T)$  for every  $U \in IFS(\Lambda)$ .

**Remark 1:** It is interesting to point out that if  $\alpha \to 1/2$ , then Eq. (7) converts to the divergence measures of IFSs proposed by Wei and Ye (2010). Also, when  $\alpha \to 1/2$ and  $\pi_s(w_k) = 0 = \pi_T(w_k)$ , the proposed divergence given by Eq. (7) converts to measure given by Shang and Jiang (1997). Similarly, the measure  $CE_2(S \parallel T)$  transforms to measure proposed by Wei and Ye (2010) for  $\alpha = \beta$  and when  $\pi_s(w_k) = 0 = \pi_T(w_k)$ and  $\alpha = \beta$ , then the proposed divergence shown in Eq. (9) transforms to the measure given by Shang and Jiang (1997).

### 4. Proposed IF-CoCoSo method

The present section aims at the development of an extended CoCoSo approach for the purpose of handling the MCDM issues on IFSs. The presented method extends the method given in Yazdani et al. (2019a). In MCDM process, consider a discrete set of *m* alternatives/options  $H = \{H_1, H_2, ..., H_m\}$  over a set of criteria/attributes  $P = \{P_1, P_2, ..., P_n\}$ . Consider a group of "decision makers/experts (DMs/DEs)"  $D = \{D_1, D_2, ..., D_\ell\}$  to make a suitable decision for given alternatives. The procedural steps of IF-CoCoSo method is depicted in the following steps (see Figure 2):

Step 1: Create the "Linguistic decision-matrix (LDM)".

Owing to the vagueness of the human mind, lack of data and imprecise knowledge about the options, the DEs define the LDM to evaluate his/her decision on option  $H_i$ 

concerning a criterion  $P_{j}$ . Then, we construct the performance evaluation matrix  $Y_{k} = \left[y_{ij}^{(r)}\right]_{m \times n}$  for each DM considering the criterion set.

Step 2: Obtain the importance of DEs.

The importance ratings of DEs are given as  $\xi_r = (\mu_r, \nu_r)$ ,  $r = 1, 2, \dots, \ell$ . For the aim of viewing their relative importance in the MCDM model, the crisp weights of DEs are expressed by Eq. (12).

$$\varpi_{r} = \frac{\mu_{r} \left(2 - \mu_{r} - v_{r}\right)}{\sum_{r=1}^{\ell} \left[\mu_{r} \left(2 - \mu_{r} - v_{r}\right)\right]}, r = 1, 2, ..., \ell.$$
(12)

Step 3: Build an "aggregated intuitionistic fuzzy decision-matrix (A-IF-DM)".

Next, for aggregating all the single opinions and constructing the collective decision matrix, we need to form an A-IF-DM by using IFWA operator. Let  $\mathbb{R} = \begin{bmatrix} y_{ij} \end{bmatrix}_{m \times n}$  be the

A-IF-DM, where  $y_{ij} = (\mu_{ij}, \nu_{ij}), i = 1, 2, ..., m, j = 1, 2, ..., n$ , where

$$y_{ij} = \left\langle 1 - \prod_{r=1}^{\ell} \left( 1 - \mu_{ijr} \right)^{\sigma_r}, \prod_{r=1}^{\ell} \left( \nu_{ijr} \right)^{\sigma_r} \right\rangle.$$
(13)

**Step 4:** Create the "normalized aggregated intuitionistic fuzzy decision matrix (NA-IF-DM)".

The NA-IF-DM  $M = \left[ \varsigma_{ij} \right]_{m \times n}$  is evaluated and given by

$$\varsigma_{ij} = \begin{cases} y_{ij} = (\mu_{ij}, \nu_{ij}), \text{ for benefit criterion,} \\ (y_{ij})^c = (\nu_{ij}, \mu_{ij}), \text{ for cost criterion.} \end{cases}$$
(14)

#### **Step 5:** Compute criteria weights.

When attribute weights are completely unknown, then IF-divergence measurebased weight-determining procedure is used to derive the weights of criteria. Thus, the attribute weight is determined as

$$\varphi_{j} = \frac{\sum_{i=1}^{m} \left[ \frac{1}{m-1} \sum_{t=1,t\neq i}^{m} \left( 1 - J_{\gamma} \left( y_{ij}, y_{ij} \right) \right) + \mathbb{S}^{*} \left( y_{ij} \right) \right]}{\sum_{j=1}^{n} \left( \sum_{i=1}^{m} \left[ \frac{1}{m-1} \sum_{t=1,t\neq i}^{m} \left( 1 - J_{\gamma} \left( y_{ij}, y_{ij} \right) \right) + \mathbb{S}^{*} \left( y_{ij} \right) \right] \right)}, \quad \forall j.$$
(15)

Step 6: Calculate the WSM and EWPM.

The WSM  $\left( \wp_{i}^{^{(1)}} 
ight)$  value for each option is calculated using the IFWA operator as

$$\wp_i^{(1)} = \bigoplus_{j=1}^n \varphi_j \,\varsigma_{ij} \,. \tag{16}$$

The EWPM  $\left(\wp_{i}^{^{(2)}}\right)$  value for each alternative is computed using the IFWG operator as

$$\wp_i^{(2)} = \bigotimes_{j=1}^n \varphi_j \,\varsigma_{ij}. \tag{17}$$

Step 7: Calculate the "balanced compromise scores (BCSs)" of each option.

Here, the following procedures are applied to find the of alternatives, which are derived as

$$Q_{i}^{(1)} = \frac{\mathbb{S}^{*}(\wp_{i}^{(1)}) + \mathbb{S}^{*}(\wp_{i}^{(2)})}{\sum_{i=1}^{m} \left(\mathbb{S}^{*}(\wp_{i}^{(1)}) + \mathbb{S}^{*}(\wp_{i}^{(2)})\right)},$$
(18)

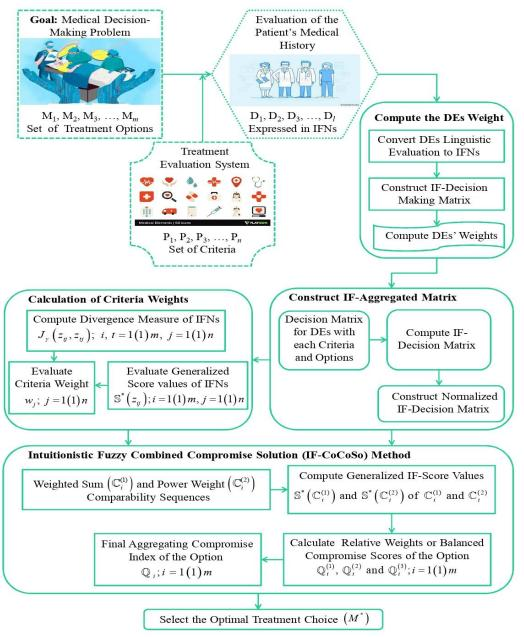
$$Q_{i}^{(2)} = \frac{\mathbb{S}^{*}(\wp_{i}^{(1)})}{\min_{i} \mathbb{S}^{*}(\wp_{i}^{(1)})} + \frac{\mathbb{S}^{*}(\wp_{i}^{(2)})}{\min_{i} \mathbb{S}^{*}(\wp_{i}^{(2)})},$$
(19)

$$Q_i^{(3)} = \frac{\mathscr{GS}^*(\wp_i^{(1)}) + (1-\mathscr{G})\mathbb{S}^*(\wp_i^{(2)})}{\mathscr{Gmax}_i \mathbb{S}^*(\wp_i^{(1)}) + (1-\mathscr{G})\max_i \mathbb{S}^*(\wp_i^{(2)})},$$
(20)

where  $\mathscr{G}$  is a strategic coefficient and  $\mathscr{G} \in [0,1]$ . Generally, we take  $\mathscr{G} = 0.5$ . **Step 8:** Find the "overall compromise solution (OCS)" of alternatives. The OCS  $(\mathbb{Q}_i)$  of each option is determined by

$$Q_{i} = \left(Q_{i}^{(1)}Q_{i}^{(2)}Q_{i}^{(3)}\right)^{\frac{1}{3}} + \frac{1}{3}\left(Q_{i}^{(1)} + Q_{i}^{(2)} + Q_{i}^{(3)}\right).$$
(21)

To end, prioritize the options by arranging the OCS  $(Q_i)$  in descending order.



Tripathi et al./Decis. Mak. Appl. Manag. Eng. 6(1) (2023) 535-563

Figure 2. Flowchart of the IF-CoCoSo method

# 5. Application of proposed method in medical decision-making

In the healthcare system, MCDM regarding the patient healthcare structure is more complicated in compared to decision making procedure based on individual case because of multiple DMs such as the patients, the families of patients and healthcare personnel. In the patient-centered healthcare system, there is a requirement to adopt group decision making techniques involving family opinions, patient inclinations and

professional judgments by medical personnel and team. The subjects and perspectives of group decision making are combined for evaluating the patient healthcare problems. The patient-centered care is a healthcare system which provides preferences and needs of patients as well as the autonomous of the patients to decide for care and treatment of themselves (Pelzang, 2010; Greene et al., 2012). Therefore, patient-centered care considers the relatives and patients are experienced to choose their own expectations and needs and they are eligible to take decisions and select their preferences. However, involving patients, relatives, and professional medical decision-makers to provide the decision information is basically vague and contains numerous uncertainties.

The case study was from the department of neurosurgery, New Delhi in India. "Multiple sclerosis (MS)" is more and more identified in India because of the increase in the number of practicing neurologists and affordable and easy availability of "magnetic resonance imaging (MRI)". An MS is an "autoimmune inflammatory demyelinating illness (AIDI)" of the "central nervous system (CNS)". In India, the illness came to be identified in the 1960s. Retrospective analysis with longitudinal follow-up of patients mentioned to a single tertiary healthcare center with neurology services in the neurosurgery department - New Delhi in India.

For this study, we selected a 55-year-old male with his relatives. A physician evaluated the medical history of the patient and his current physical situation by providing three kinds of treatments, including rehabilitation (H<sub>1</sub>), corticosteroids (H<sub>2</sub>), and plasma exchange (plasmapheresis) (H<sub>3</sub>). To help the male patient and his relatives for understanding the disadvantages and advantages of each treatment option, the physician presents the related information based on various evaluation criteria, including related cost, probability of a recurrence, discomfort index of the treatment, survival rate, probability of a cure, number of days of hospitalization, self-care capacity, severity of the complications and severity of the side effects. The physician requested the patient and his relatives to discuss and evaluate the different kinds of treatment options thoroughly.

In the following stage, the best treatment option is determined with the help of proposed IF-CoCoSo approach. For doing so, three DMs assessed the treatment options over the evaluative criteria, which are classified based on benefit/cost criteria. Here, the criteria  $P_1$ ,  $P_3$  and  $P_9$  are determined as the benefit types, and rest are determined as the cost types of criteria. Based on the above discussion and current literature review of the medical decision making, several criteria have identified and provided in Table 1.

Tripathi et al./Decis. Mak.	Appl. Manag. Eng. 6(1) (2023) 535-563
-----------------------------	---------------------------------------

Name of Criteria	Symbol	Reference source	
Survival rate	$P_1$	Chen (2015); Chen et al. (2013); Hu et al.	
		(2019a); Chen (2017); Chen (2013); Hu et al.	
		(2019b)	
Severity of the side	$P_2$	Chen (2015); Ma et al. (2017); Chen et al. (2013);	
effects		Chen (2017); Huet al. (2019b); Chen (2013); Li et	
		al. (2018)	
Probability of a cure	$P_3$	Chen (2015); Chen et al. (2013); Hu et al.	
		(2019a); Chen (2017); Chen (2013); Hu et al.	
		(2019b); Li et al. (2018)	
Severity of the	$P_4$	Chen (2015); Chen et al. (2013); Chen (2017);	
complications		Chen (2013); Li et al. (2018)	
Discomfort index of	$P_5$	Chen (2015); Hu et al. (2019b); Chen et al.	
the treatment		(2013); Chen (2017); Hu et al. (2019c); Chen	
		(2013); Li et al. (2018)	
Cost/expense	$P_6$	P <sub>6</sub> Chen (2015); Chen et al. (2013); Ma et al. (2017)	
		Chen (2017); Hu et al. (2019a); Chen (2013); Hu	
		et al. (2019b); Li et al. (2018)	
Number of days of	$P_7$	Chen (2015); Hu et al. (2019a); Chen et al.	
hospitalization		(2013); Chen (2017);Hu et al. (2019c); Chen	
		(2013); Li et al. (2018)	
Probability of a	$P_8$	Chen (2015); Ma et al. (2017); Chen et al. (2013);	
recurrence		Chen (2017); Hu et al. (2019a); Chen (2013); Hu	
		et al. (2019c); Li et al. (2018)	
Self-care capacity	$P_9$	Chen (2015); Chen (2017); Chen (2013); Hu et al.	
		(2019c); Hu et al. (2019b); Li et al. (2018)	

**Table 1:** Important criteria for medical decision making in the literature review.

The LVs and corresponding IFNs for the significance of the alternative, DEs and criteria are presented in Tables 2 and 3 adopted from Rani et al., (2021) and Hezam et al. (2022). According to the results of Table 3 and Eq. (12), the weights of DEs are estimated and shown in Table 4.

LVs	IFNs
Extremely unimportant (EU)	(0.1, 0.8, 0.1)
Very unimportant (VU)	(0.2, 0.7, 0.1)
Quite Unimportant (QU)	(0.3, 0.6, 0.1)
Unimportant (U)	(0.4, 0.5, 0.1)
Neutral (N)	(0.55, 0.4, 0.05)
Important(QI)	(0.65, 0.3, 0.05)
Important (I)	(0.75 , 0.2, 0.05)
Very important (VI)	(0.9, 0.05, 0.05)
Extremely important (EI)	(1, 0, 0)

]	LVs		IFNs	
	Outstanding (0)		(1, 0, 0)	
]	Exceeds expectations (EE)		(0.9, 0.05, 0.	05)
]	Meet expectations (ME)		(0.7,0.2, 0.1)	
]	Moderate (M)		(0.6,0.3, 0.2	1)
]	Needs improvements (NI)		(0.3,0.6, 0.1)	
	Unacceptable (U)		(0.1,0.8, 0.1)	
Table 4: Evaluated DEs' weights				
Decision	n expert	$D_1$	$D_2$	$D_3$
(DEs)				
LVs		ME	EE	М
IFNs		(0.7, 0.2, 0.1)	(0.9, 0.05, 0.05)	(0.6, 0.3, 0.1)
Weights		0.3242	0.3979	0.2779

New intuitionistic fuzzy parametric divergence measures and score function-based... **Table 3:** The LVs for significance rating DEs'

Next, Tables 5-7 present the significance ratings of option over different attributes for each DE. With the use of Tables 5-7 and Eq. (13), the A-IF-DM is established and presented in Table 8. By Eq. (14) and Table 8, the normalized A-IF-DM can be showed in Table 9.

$D_1$	$H_1$	$H_2$	$H_3$
<i>P</i> <sub>1</sub>	(0.8100, 0.0750)	(0.7750, 0.1750)	(0.7900, 0.1100)
$P_2$	(0.7250, 0.1750)	(0.7250, 0.1850)	(0.7250, 0.2350)
$P_3$	(0.4250, 0.3150)	(0.5750, 0.3250)	(0.5500, 0.3850)
$P_4$	(0.5750, 0.3750)	(0.7100, 0.1750)	(0.6900, 0.2100)
$P_5$	(0.3650, 0.1800)	(0.5250, 0.4250)	(0.5250, 0.3250)
$P_6$	(0.4950, 0.3500)	(0.5400, 0.3250)	(0.5400, 0.4250)
<i>P</i> <sub>7</sub>	(0.7950, 0.2000)	(0.7400, 0.1300)	(0.7400, 0.2100)
$P_8$	(0.8100, 0.1250)	(0.7750, 0.1650)	(0.7750,0.1650)
<i>P</i> 9	(0.8100, 0.1600)	(0.6550, 0.2250)	(0.6550, 0.2250)

**Table 6:** Assessment given by DE  $D_2$ 

$D_2$	$H_1$	$H_2$	$H_3$
$P_1$	(0.7300, 0.2250)	(0.8850, 0.0300)	(0.6950, 0.1250)
$P_2$	(0.6900, 0.2300)	(0.8150, 0.1100)	(0.8150, 0.1350)
$P_3$	(0.4000, 0.3100)	(0.5250, 0.4200)	(0.5000, 0.2300)
$P_4$	(0.4750, 0.3150)	(0.6250, 0.2750)	(0.7250, 0.2250)
$P_5$	(0.3750, 0.2250)	(0.5500, 0.3500)	(0.5000, 0.2250)
$P_6$	(0.4250, 0.3250)	(0.5500, 0.3200)	(0.5500, 0.3150)
$P_7$	(0.7250, 0.2250)	(0.7500, 0.1600)	(0.7500, 0.1600)
$P_8$	(0.8000, 0.1250)	(0.7900, 0.1500)	(0.7900, 0.1500)
$P_9$	(0.8250, 0.1100)	(0.6800, 0.2250)	(0.6800, 0.2250)

<i>D</i> <sub>3</sub>	$H_1$	$H_2$	H <sub>3</sub>
$P_1$	(0.8100, 0.1550)	(0.7250, 0.2100)	(0.6100, 0.3150)
$P_2$	(0.7750, 0.1500)	(0.6900, 0.2350)	(0.7250, 0.1750)
<i>P</i> <sub>3</sub>	(0.4850, 0.3650)	(0.5600, 0.3600)	(0.5600, 0.3700)
$P_4$	(0.4500, 0.4250)	(0.5250, 0.3600)	(0.6250, 0.2250)
$P_5$	(0.3500, 0.2150)	(0.6100, 0.2750)	(0.4750, 0.3250)
$P_6$	(0.4750, 0.3250)	(0.5000, 0.3400)	(0.5000, 0.3600)
$P_7$	(0.8250, 0.1250)	(0.6500, 0.2250)	(0.6500, 0.2250)
$P_8$	(0.8500, 0.0300)	(0.7500, 0.1250)	(0.7500, 0.1250)
$P_9$	(0.8400, 0.1250)	(0.6500, 0.2250)	(0.6500, 0.2100)

Tripathi et al./Decis. Mak. Appl. Manag. Eng. 6(1) (2023) 535-563 **Table 7:** Assessment given by DE  $D_3$ 

**Table 8:** The A-IF-DM  $(y_{ij})_{3\times 9}$  given by DEs

	$H_1$	$H_2$	$H_3$
$P_1$	(0.7910, 0.1169,	(0.8011, 0.0857,	(0.7312, 0.2130,
	0.0921)	0.1132)	0.0558)
$P_2$	(0.7250, 0.1942,	(0.7813, 0.1479,	(0.7297, 0.1872,
	0.0808)	0.0708)	0.0831)
$P_3$	(0.5237, 0.3372,	(0.4803, 0.3220,	(0.5370, 0.3644,
	0.1390)	0.1978)	0.0987)
$P_4$	(0.6656, 0.2357,	(0.6163, 0.2718,	(0.5335, 0.3334,
	0.0987)	0.1119)	0.1331)
$P_5$	(0.4781, 0.2986,	(0.4846, 0.2682,	(0.5001, 0.2660,
	0.2233)	0.2472)	0.2339)
$P_6$	(0.5259, 0.3587,	(0.5128, 0.3202,	(0.4920, 0.3404,
	0.1155)	0.1670)	0.1675)
$P_7$	(0.7593, 0.1708,	(0.7422, 0.1787,	(0.7204, 0.1860,
	0.0699)	0.0791)	0.0936)
$P_8$	(0.7870, 0.1508,	(0.7933, 0.1414,	(0.7882, 0.0787,
	0.0622)	0.0653)	0.1331)
<b>P</b> 9	(0.7157, 0.2015,	(0.7369, 0.1784,	(0.7284, 0.1824,
	0.0829)	0.0847)	0.0891)

**Table 9:** Normalized A-IF-DM  $(\varsigma_{ij})_{3\times 9}$ 

	$H_1$	$H_2$	$H_3$
$P_1$	(0.7910, 0.1169,	(0.8011, 0.0857,	(0.7312, 0.2130,
	0.0921)	0.1132)	0.0558)
$P_2$	(0.1942, 0.7250,	(0.1479, 0.7813,	(0.1872, 0.7297,
	0.0808)	0.0708)	0.0831)
$P_3$	(0.5237, 0.3372,	(0.4803, 0.3220,	(0.5370, 0.3644,
	0.1390)	0.1978)	0.0987)
$P_4$	(0.2357, 0.6656,	(0.2718, 0.6163,	(0.3334, 0.5335,
	0.0987)	0.1119)	0.1331)
$P_5$	(0.2986, 0.4781,	(0.2682, 0.4846,	(0.2660, 0.5001,
	0.2233)	0.2472)	0.2339)

Ne	New infutionistic fuzzy parametric divergence measures and score function-based				
$P_6$	(0.3587, 0.5259,	(0.3202, 0.5128,	(0.3404, 0.4920,		
	0.1155)	0.1670)	0.1675)		
$P_7$	(0.1708, 0.7593,	(0.1787, 0.7422,	(0.1860, 0.7204,		
	0.0699)	0.0791)	0.0936)		
$P_8$	(0.1508, 0.7870,	(0.1414, 0.7933,	(0.0787, 0.7882,		
	0.0622)	0.0653)	0.1331)		
$P_9$	(0.7157, 0.2015,	(0.7369, 0.1784,	(0.7284, 0.1824,		
	0.0829)	0.0847)	0.0891)		

Now intuitionistic fuzzy parametric divorgance measures and score function based

Based on Table 8 and Eq. (15), the criteria weights using the proposed parametric divergence measure and GSF is derived and presented as

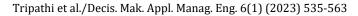
 $\varphi_j = (0.1245, 0.1210, 0.0935, 0.1043, 0.0960, 0.0938, 0.1207, 0.1269, 0.1193)^T$ . (22)

Using Table 9 and Eqs (16) and (17),  $\wp_i^{(1)}$  and  $\wp_i^{(2)}$  with their score values  $\mathbb{S}^*(\wp_i^{(1)})$  and  $\mathbb{S}^*(\wp_i^{(2)})$  are determined and depicted in Table 10. According to Eqs (18)-(20), the relative weights or balanced compromise scores  $Q_i^{(1)}, \ Q_i^{(2)}$  and  $Q_i^{(3)}(\theta)$  (with  $\mathcal{G} = 0.0, 0.2, 0.5, 0.8, 1$ ) is computed and given in Table 9, where the compromise decision mechanism coefficient  $\mathcal{G} \in [0,1]$ . Further, the aggregated compromise index  $Q_i(\mathcal{G})$  (with  $\mathcal{G} = 0.5$ ) of the treatment choice is evaluated and presented in Table 10. From Table 10,  $H_2$  is the best treatment choice and  $H_1$  is the least favorable option.

Table 1	<b>0:</b> The	OCS for	each	option
---------	---------------	---------	------	--------

	$\wp_i^{(1)}$	$\wp_i^{(2)}$	$\mathbb{S}^*\left(\wp_i^{(1)}\right)$	$\mathbb{S}^*\left(\wp_i^{(2)}\right)$	$Q_i^{(1)}$	$Q_i^{(2)}$	$Q_{i}^{(3)}ig(arthetaig)$	$Q_i(artheta)$
$H_1$	(0.4443,	(0.3185,	0.4986	0.3529	0.3372	2.0678	0.9890	2.0073
	0.4334)	0.5734)						
$H_2$	(0.4419,	(0.3045,	0.5081	0.3420	0.3366	2.0557	0.9873	2.0148
	0.4084)	0.5724)						
$H_3$	(0.4302,	(0.2994,	0.4813	0.3423	0.3262	2.0009	0.9566	1.9492
	0.4509)	0.5573)						

Also, we demonstrate a sensitivity analysis based on various decision-making coefficient values. The value of  $\vartheta = 0.5$  is preferred to be analyzed. The variations of  $\mathcal S$  aid us in the evaluation of the approach's sensitivity to the movement from the weighted sum comparability sequence, power weight comparability sequence, balanced compromise scores and aggregating compromise index. The results are depicted in Figure 3. Hence, it is clearly recognizable that the presented method has high stability with various values of the parameter  $\mathcal{G}$  (0.0, 0.2, 0.5, 0.8 and 1.0). Thus, we can conclude that the presented combination results in enhancing the solidity of the developed method.



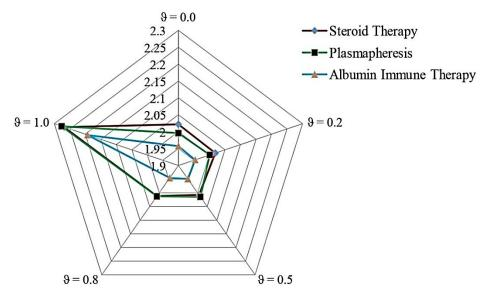


Figure 3. Ranking orders of options with strategic coefficient  $\,\mathscr{G}$ 

# 6. Comparative analyses

Here, a comparison is made between the outcomes achieved from the IF-CoCoSo model and other existing approaches. To show the utility of the IF-CoCoSo method, the IF-TOPSIS method (Joshi and Kumar (2014), IF-VIKOR method (Luo and Wang, 2017) and IF-WASPAS method (Mishra et al., 2019) are used to handle the given case study.

### 6.1. IF-WASPAS model

The IF-WASPAS framework (Mishra et al., 2019) comprises the following procedures:

**Steps 1-7:** Follow the steps of IF-CoCoSo.

Step 8: Estimate the WASPAS degree of each alternative as follows:

 $Q_i = \hbar \wp_i^{(1)} + (1 - \hbar) \wp_i^{(2)},$ 

(23)

where  $\hbar$  signifies the strategic coefficient, where  $\hbar \in [0,1]$ .

**Step 9:** Prioritize the option(s) based on the score values of  $Q_i$ .

Subsequently, the results of the IF-WASPAS model are demonstrated in Table 11.

	<b>Table 11:</b> The WASPAS degree of each option using IF-WASPAS method							
Alternative	$\mathcal{O}_{i}^{(1)}$	$\mathcal{O}_i^{(2)}$	$\mathbb{S}^*(\wp^{(1)})$	$\mathbb{S}^{*}(\wp_{i}^{(2)})$	$Q_i(\hbar)$	Ranking		
	57	0 1		$\left( \begin{smallmatrix} 0^{s} & i \end{smallmatrix} \right)$	$\mathcal{L}_{l}(\mathbf{r})$	Order		
$H_1$	(0.4443,	(0.3185,	0.4986	0.3529	0.4251	2		
	0.4334)	0.5734)						
$H_2$	(0.4419,	(0.3045,	0.5081	0.3420	0.4257	1		
	0.4084)	0.5724)						
H <sub>3</sub>	(0.4302,	(0.2994,	0.4813	0.3423	0.4118	3		
	0.4509)	0.5573)						

New intuitionistic fuzzy parametric divergence measures and score function-based...

The prioritization of treatment choices is  $H_2 > H_1 > H_3$  and the alternative  $H_2$  has the maximum degree of suitability for treatment choice. Next, a sensitivity analysis is presented, which is accompanied with five sets of various values of parameter  $(\hbar)$ . The value of  $\hbar = 0.5$  is analyzed. The variations of  $\hbar$  aid us in the evaluation of the method's sensitivity level to the variation from the WSM to the WPM.

### 6.2. IF-TOPSIS model

The IF-TOPSIS method (Joshi and Kumar, 2014) is discussed as **Steps 1-5:** Similar as the presented method. **Step 6:** Compute the "Intuitionistic fuzzy ideal solution (IF-IS)" and "Intuitionistic

fuzzy anti-ideal solution (IF-AIS)".

Suppose  $P_b$  and  $P_n$  be the sets of benefit and non-benefit attributes, respectively. Then the IF-IS  $N^+$  and the IF-AIS solution  $N^-$  can be given as

$$N^{+} = \left\{ \left( P_{j}, \left\langle \max_{i} \mu_{ij} \mid j \in P_{b}, \min_{i} \mu_{ij} \mid j \in P_{n} \right\rangle, \\ \left\langle \min_{i} \nu_{ij} \mid j \in P_{b}, \max_{i} \nu_{ij} \mid j \in P_{n} \right\rangle \right) : i = 1, 2, ..., m \right\},$$

$$N^{-} = \left\{ \left( P_{j}, \left\langle \min_{i} \mu_{ij} \mid j \in P_{b}, \max_{i} \mu_{ij} \mid j \in P_{n} \right\rangle, \\ \left\langle \max_{i} \nu_{ij} \mid j \in P_{b}, \min_{i} \nu_{ij} \mid j \in P_{n} \right\rangle \right\} : i = 1, 2, ..., m \right\}.$$

$$(24)$$

$$(25)$$

Step 7: Calculate the divergences from IF-IS and IF-AIS.

Using Eq. (8), we compute the weighted IF-divergence  $J_{\gamma}(H_i, N^+)$  between the options  $H_i$ ,  $\forall i$  and the IF-IS  $N^+$ , and the divergence  $J_{\gamma}(H_i, N^-)$  between the options  $H_i, \forall i$  and the IF-AIS  $N^-$ .

Step 8: Calculate the relative closeness coefficient (CC).

The relative closeness coefficient of each option considering the intuitionistic fuzzy IS is evaluated by

$$CC_{i} = \frac{J_{\gamma}(H_{i}, \mathrm{N}^{-})}{J_{\gamma}(H_{i}, \mathrm{N}^{-}) + J_{\gamma}(H_{i}, \mathrm{N}^{+})}, \forall i.$$
(26)

**Step 9:** Choose the best option with maximum value of  $CC_*$  among the values  $CC_i$ ; i = 1, 2, ..., m.

From Table 8, Eq. (24) and Eq. (25), the IF-IS and IF-AIS are estimated as follows:  $N^+ = \{(0.8011, 0.0857, 0.1132), (0.1479, 0.7813, 0.0708), (0.5370, 0.3644, 0.0987), (0.2357, 0.6656, 0.0987), (0.2660, 0.5001, 0.2339), (0.3202, 0.5128, 0.1670), (0.1708, 0.7593, 0.0699), (0.0787, 0.7882, 0.1331), (0.7369, 0.1784, 0.0847)\},$ 

 $N^- = \{(0.7312, 0.2130, 0.0558), (0.1942, 0.7250, 0.0808), (0.4803, 0.3220, 0.1978) \\ (0.3334, 0.5335, 0.1331), (0.2986, 0.4781, 0.2233), (0.3587, 0.5259, 0.1155) (0.1860, 0.7204, 0.0936), (0.1508, 0.7870, 0.0622), (0.7157, 0.2015, 0.0829)\}.$ 

The results of the IF-TOPSIS model are presented in Table 12.

Alternative	$J_{\gamma}\left(H_{i},\mathrm{N}^{+} ight)$	${J}_{\gamma}\left({H}_{i},{ m N}^{-} ight)$	$CC_i$	Ranking Order
$H_1$	0.0028	0.0031	0.5254	2
$H_2$	0.0027	0.0040	0.5970	1
$H_3$	0.0044	0.0032	0.4211	3

Table 12: Results of the IF-TOPSIS method

The prioritization of treatment choices is  $H_2 > H_1 > H_3$  and the alternative  $H_2$  has

the higher degree of suitability for treatment choice than others.

# 6.3. IF-VIKOR model

The IF-VIKOR model(Luo and Wang, 2017)consists of the following steps: **Steps 1-5:** Same as the presented method. **Step 6:** Derive the "group utility (GU)" and "individual regret (IR)" of each option. The key focus of the original VIKOR technique is to effectively rank and determine the compromise solution for a given problem that has some contradictory criteria. For the compromise solution, multiple measures are presented from the  $L_p$  – metric that is applied as an aggregated value to a compromise solution model as follows:

$$L_{p,i} = \left(\sum_{j=1}^{n} \left( \varphi_{j} \frac{J_{\gamma} \left( N_{j}^{+}, y_{ij} \right)}{J_{\gamma} \left( N_{j}^{+}, N_{j}^{-} \right)} \right)^{p} \right)^{1/p}, \ \gamma = 1, \ 2,$$
(27)

New intuitionistic fuzzy parametric divergence measures and score function-based... wherein  $\varphi_j$  is the weight of  $P_j$  ( $j = 1, 2, \dots, n$ ).

With the divergence value-based  $L_p$ -metric, the GU and IR are presented by Eqs (28) and (29).

$$\mathbb{G}_{i} = L_{\mathbf{l}, i} = \sum_{j=1}^{n} \left( \varphi_{j} \frac{J_{\gamma} \left( \mathbf{N}_{j}^{+}, \mathbf{y}_{ij} \right)}{J_{\gamma} \left( \mathbf{N}_{j}^{+}, \mathbf{N}_{j}^{-} \right)} \right), \tag{28}$$

$$\Re_{i} = L_{\infty, i} = \max_{1 \le j \le n} \left( \varphi_{j} \frac{J_{\gamma} \left( \mathbf{N}_{j}^{+}, \mathbf{y}_{ij} \right)}{J_{\gamma} \left( \mathbf{N}_{j}^{+}, \mathbf{N}_{j}^{-} \right)} \right).$$
(29)

Step 7: Compute of the "compromise solution (CS)" of each option.

The VIKOR technique's stimulus is to find the CS that is amidst an extreme GU for the least and majority of the IR for opponents. This study defines the CS  $\mathcal{B}_i$ ,  $\forall i$  as

$$\mathcal{G}_{i} = \lambda \frac{\mathbb{G}_{i} - \mathbb{G}^{+}}{\mathbb{G}^{-} - \mathbb{G}^{+}} + (1 - \lambda) \frac{\mathfrak{R}_{i} - \mathfrak{R}^{+}}{\mathfrak{R}^{-} - \mathfrak{R}^{+}},$$
(30)

where  $\mathbb{G}^+ = \min_i \mathbb{G}_i$ ,  $\mathbb{G}^- = \max_i \mathbb{G}_i$ ,  $\mathfrak{R}^+ = \min_i \mathfrak{R}_i$ ,  $\mathfrak{R}^- = \max_i \mathfrak{R}_i$  and  $\lambda$  is the weight or decision mechanism coefficient. With no generality loss, we take the value as 0.5. The smaller the value of  $\mathfrak{G}_i$  ( $i = 1, 2, \dots, m$ ), the better the option  $H_i$  ( $i = 1, 2, \dots, m$ ). The compromise solution can be chosen with "voting by majority ( $\lambda > 0.5$ )" with "consensus ( $\lambda = 0.5$ )" and with "veto ( $\lambda < 0.5$ )".

Step 8: Rank the alternative.

The VIKOR approach involves ranking the alternative(s)  $H_i$ ,  $\forall i$  which corresponds to the values of  $\mathbb{G}_i$ ,  $\mathfrak{R}_i$  and  $\mathfrak{S}_i$ . The obtained result contains three ranking lists signified as  $\mathbb{G}_i$ ,  $\mathfrak{R}_i$  and  $\mathfrak{S}_i$ . We suggest the most appropriate one (the smallest among  $\mathfrak{S}_i$  values) as a CS with handling the given necessary conditions given in Luo and Wang (2017). Here, the results of the IF-VIKOR technique are illustrated in Table 13.

	$H_1$	$H_2$	$H_3$	Ranking	Compromise Solution
G	0.5875	0.2604	0.6369	$\boldsymbol{H}_{2} \succ \boldsymbol{H}_{1} \succ \boldsymbol{H}_{3}$	$H_{2}$
R	0.1269	0.1070	0.1719	$\boldsymbol{H}_{2}\succ\boldsymbol{H}_{1}\succ\boldsymbol{H}_{3}$	$H_{2}$
$\vartheta( au)$	0.3066 (0.0) 0.4191(0.2) 0.5877 (0.5) 0.7564 (0.8) 0.8688 (1.0)	0.0000 (0.0) 0.0000 (0.2) 0.0000 (0.5) 0.0000 (0.8) 0.0000 (1.0)	$\begin{array}{c} 1.0000 \ (0.0) \\ 1.0000 \ (0.2) \\ 1.0000 \ (0.5) \\ 1.0000 \ (0.8) \\ 1.0000 \ (1.0) \end{array}$	$H_2 \succ H_1 \succ H_3$	$H_2$

Tripathi et al./Decis. Mak. Appl. Manag. Eng. 6(1) (2023) 535-563 **Table 13:** Outcomes of  $\mathbb{G}_i$ ,  $\mathfrak{R}_i$  and  $\mathfrak{S}(\tau)$  and the CS of each option

The prioritization of treatment option is  $H_2 \succ H_1 \succ H_3$  and the alternative  $H_2$  has the higher degree of suitability for treatment choice.

Additionally, we elucidate a systematic comparison of the present IF-CoCoSo with other MCDM approaches according to the several important standards applied in decision-making procedure (see Table 14). It can be concluded from Table 14 that the presented model is absolutely a novel contribution as it incorporates all major aspects of MCDM methods by comparing with the extant studies on MCDM approaches within IFSs settings.

Table 14: A comparative discussion of the ranking orders with various methods

				0			
Tools	Standards	Criteria weights	MCDM Model	Assessi ng HD	Expert weights	Ranking order	Optim al choice
IVF-	Interval-	Assume	Outrank	Exclud	Not	$\boldsymbol{H}_{2} \succ \boldsymbol{H}_{1}$	$H_{2}, H_{3}$
ELECTR E (Vahdani	valued fuzzy ELECTRE method	d	ing model	ed	considered	$H_{3} \succ H_{1}$	
and							
Hadipou r, 2011)							
IF-	Distance	Entropy	Compro	Exclud	Not	$H_2 \succ H_1 \succ H_3$	$H_2$
TOPSIS (Joshi and	measure based TOPSIS method	measure method	mising model	ed	considered		
Kumar, 2014)							
IF-	Novel	Entropy	Compro	Include	Considere	$\boldsymbol{H}_{2} \succ \boldsymbol{H}_{1} \succ \boldsymbol{H}_{3}$	$H_2$
VIKOR	distance	measure	mising	d	d (Entropy		
(Luo and	measure-	method	model		measure		
Wang,	based VIKOR				method)		
2017)	method	<u> </u>	<u> </u>				
IF- WASPAS method	Similarity measure-	Similarit y	Scoring model	Include d	Not considered	$H_2 \succ H_1 \succ H_3$	$H_2$

			0				
Tools	Standards	Criteria	MCDM	Assessi	Expert	Ranking	Optim
		weights	Model	ng HD	weights	order	al
							choice
Mishra	based	measure	(utility				
et al.	WASPAS	method	based				
(2019a)			method				
			)				
Propose	Proposed	Propose	Compro	Include	Considere	$H_2 \succ H_1 \succ H_3$	$H_2$
d IF-	divergence	d	mising	d	d (Score		
CoCoSo	measure and	divergen	model		function		
method	GSF-based	ce			model)		
	CoCoSo	measure					
	method	and GSF					

# 7. Conclusions

To characterize uncertainty and fuzziness arguments in evaluating the medical decision-making problem, IFSs were implemented and evaluative criteria were recognized, which contain various qualitative and quantitative influencing parameters from the physician to medical field. The present study has significant contributions to current knowledge on the decision-making methodology. First, an innovative GSF was proposed to mark out the most appropriate alternatives from the possible alternatives where the decision matrix, which is related to various criteria in regard to choosing the attributes, is characterized in IFSs. In addition, it was examined from the developed score function that the enhanced score function introduced by Liu & Wang (2007) is obtained as a special case by taking  $(\gamma_1, \gamma_2) = (\frac{1}{2}, \frac{1}{2})$  and thus, the GSF is of a higher profitability for obtaining the expert goals during their implementation in

comparison with those that are currently used. Second, two new parametric IFdivergence measures of order  $\alpha$  and  $(\alpha,\beta)$  were developed through taking into consideration the MF, NF and HF and various attractive properties of the proposed measures that have been studied. Third, a new compromising method, i.e., the extended CoCoSo method, was presented to handle medical MCDM problems with IFSs with the proposed parametric divergence measure and GSF. We developed a method to evaluate criteria weights with IFNs. Finally, we implemented the IF-CoCoSo method to rank and evaluate the therapies for medical MCDM problem. The effectiveness of the developed approach is justified by some comparative analyses.

In the future, researchers can be extended the CoCoSo method in different uncertain environments such as "hesitant fuzzy sets (HFSs)", PFSs, FFSs, "intervalvalued Fermatean fuzzy sets (IVFFSs)". In addition, we will continue this study with expectation that the model could be considered more appropriate to other decisionmaking issues such as selection of disinfection facility for healthcare waste, low carbon suppliers assessment, blockchain technology adoption and so many others.

**Author Contributions:** Conceptualization, Dinesh K. Tripathi and Abdul R. Shah; methodology, Pratibha Rani; software, Pratibha Rani; validation, S. K. Nigam and Pratibha Rani; formal analysis, Pratibha Rani; investigation, Dinesh K. Tripathi; resources, S. K. Nigam; data curation, Pratibha Rani; writing—original draft preparation, Dinesh K. Tripathi and Abdul R. Shah; writing—review and editing, Pratibha Rani; visualization, S. K. Nigam and Pratibha Rani; supervision, S. K. Nigam. All authors have read and agreed to the published version of the manuscript. Tripathi et al./Decis. Mak. Appl. Manag. Eng. 6(1) (2023) 535-563 **Funding:** This research received no external funding.

Data Availability Statement: Not Applicable.

**Acknowledgments:** We would like to thank the editors and reviewers for their constructive comments and suggestions to improve the quality of the paper.

**Conflicts of Interest:** The authors declare that they have no known competing financial interests or personal relationships that could have appeared to influence the work reported in this paper.

# References

Ansari, M.D., Mishra, A.R., & Ansari, F.T. (2018). New divergence and entropy measures for intuitionistic fuzzy sets on edge detection. International Journal of Fuzzy Systems, 20(2), 474-487.

Arora, H., & Naithani, A. (2022). Significance of TOPSIS approach to MADM in computing exponential divergence measures for pythagorean fuzzy sets . Decision Making: Applications in Management and Engineering, 5(1), 246-263.

Atanassov, K.T. (1986). Intuitionistic fuzzy sets. Fuzzy Sets and Systems, 20(1), 87-96.

Bahadori, M., Teymourzadeh, E., Faizy Bagejan, F., Ravangard, R., Raadabadi, M., & Hosseini, S.M. (2018). Factors affecting the effectiveness of quality control circles in a hospital using a combination of fuzzy VIKOR and Grey Relational Analysis. Proceedings of Singapore Healthcare, 27(3), 180-186.

Bai L., Garcia, F.J.S., & Mishra, A.R. (2022), Adoption of the sustainable circular supply chain under disruptions risk in manufacturing industry using an integrated fuzzy decision-making approach, Operations Management Research, https://doi.org/10.1007/s12063-022-00267-7.

Basile, L. J., Carbonara, N., Pellegrino, R., & Panniello, U. (2022). Business intelligencein the healthcare industry: The utilization of a data-driven approach to support clinicaldecisionmaking.Technovation,8,102482;https://doi.org/10.1016/j.technovation.2022.102482.

Batool, B., Abosuliman, S. S., Abdullah, S., & Ashraf, S. (2021). EDAS method for decision support modeling under the Pythagorean probabilistic hesitant fuzzy aggregation information. Journal of Ambient Intelligence and Humanized Computing, https://doi.org/10.1007/s12652-021-03181-1.

Bhattacharya, P. P., Bhattacharya, K., & De, S. K. (2022). A study on pollution sensitive sponge iron based production transportation model under fuzzy environment. Decision Making: Applications in Management and Engineering, 5(1), 225-245.

Bozanic, D., Tešić, D., & Kočić, J. (2019). Multi-criteria FUCOM – Fuzzy MABAC model for the selection of location for construction of single-span bailey bridge. Decision Making: Applications in Management and Engineering, 2(1), 132-146.

Chaira, T. (2014). Enhancement of medical images in an Atanassov's't intuitionistic fuzzy domain using an alternative intuitionistic fuzzy generator with application to image segmentation. Journal of Intelligent & Fuzzy Systems, 27(3), 1347-1359.

Chen, S.M., & Tan, J.M. (1994), Handling multi-criteria fuzzy decision making problems based on vague set theory. Fuzzy Sets Syst. 67, 163–172.

Chen, T.-Y. (2013). An interactive method for multiple criteria group decision analysis based on interval type-2 fuzzy sets and its application to medical decision making. Fuzzy Optimization and Decision Making, 12(3), 323-356.

Chen, T.-Y. (2015). Likelihoods of interval type-2 trapezoidal fuzzy preference relations and their application to multiple criteria decision analysis. Information Sciences, 295, 303-322.

Chen, T.-Y. (2017). A likelihood-based assignment method for multiple criteria decision analysis with interval type-2 fuzzy information. Neural Computing and Applications, 28(12), 4023-4045.

Chen, T.-Y., Chang, C.-H. & Rachel Lu, J.-F. (2013). The extended QUALIFLEX method for multiple criteria decision analysis based on interval type-2 fuzzy sets and applications to medical decision making. European Journal of Operational Research, 226(3), 615-625.

Greene, S.M., Tuzzio, L. & Cherkin, D. (2012). A framework for making patient-centered care front and center. The Permanente journal, 16(3), 49-53.

Hezam, I. M., Mishra, A.R., Rani, P., Cavallaro, F., Saha, A., Ali, J., Strielkowski, W., & Štreimikienė, D. (2022). A hybrid intuitionistic fuzzy-MEREC-RS-DNMA method for assessing the alternative fuel vehicles with sustainability perspectives. Sustainability, 14, 5463. <u>https://doi.org/10.3390/su14095463</u>

Honarbakhsh, M., Jahangiri, M., Ghaem, H., & Farhadi, P. (2018). Respiratory Protection Program Compliance in Iranian Hospitals: Application of Fuzzy Analytical Hierarchy Process. Workplace Health & Safety, 66(4), 173-182.

Hong, D.H., & Choi, C.H. (2000). Multicriteria fuzzy decision-making problems based on vague set theory. Fuzzy Sets and Systems, 114(1), 103-113.

Hsieh, M.-C., Wang, E.M.-Y., Lee, W.-C., Li, L.-W., Hsieh, C.-Y., Tsai, W., Wang, C.-P., Huang, J.-L. & Liu, T.-C. (2018). Application of HFACS, fuzzy TOPSIS, and AHP for identifying important human error factors in emergency departments in Taiwan. International Journal of Industrial Ergonomics, 67, 171-179.

Hu, J., Chen, P., & Yang, Y. (2019c). An Interval Type-2 Fuzzy Similarity-Based MABAC Approach for Patient-Centered Care. Mathematics, 7(2), 140.

Hu, J., Chen, P., Yang, Y., Liu, Y., & Chen, X. (2019b). The Fruit Fly Optimization Algorithms for Patient-Centered Care Based on Interval Trapezoidal Type-2 Fuzzy Numbers. International Journal of Fuzzy Systems, 21, 1270-1287.

Hu, J., Pan, L., Yang, Y., & Chen, H. (2019a). A group medical diagnosis model based on intuitionistic fuzzy soft sets. Applied Soft Computing, 77, 453-466.

Joshi, D., & Kumar, S. (2014). Intuitionistic fuzzy entropy and distance measure based TOPSIS method for multi-criteria decision making. Egyptian Informatics Journal, 15(2), 97-104.

Khatibi, V., & Montazer, G.A. (2009). Intuitionistic fuzzy set vs. fuzzy set application in medical pattern recognition. Artificial intelligence in medicine, 47(1), 43-52.

Kirkire, M.S., Rane, S.B., & Singh, S.P. (2018). Integrated SEM-FTOPSIS framework for modeling and prioritization of risk sources in medical device development process. Benchmarking: An International Journal, 25(1), 178-200.

Kumari, R., &Mishra A. R. (2020). Multi-criteria COPRAS method based on parametric measures for intuitionistic fuzzy sets: application of green supplier selection. Iran J Sci Technol Trans Electr Engg., 44, 1645-1662.

Kushwaha, D. K., Panchal, D., & Sachdeva, A. (2020). Risk analysis of cutting system under intuitionistic fuzzy environment. Reports in Mechanical Engineering, 1(1), 162-173.

Lee, Y.-Y., & Lin, J. L. (2010). Do patient autonomy preferences matter? Linking patientcentered care to patient–physician relationships and health outcomes. Social Science & Medicine, 71(10), 1811-1818.

Li, D.-P., He, J.-Q., Cheng, P.-F., Wang, J.-Q. & Zhang, H.-Y. (2018). A Novel Selection Model of Surgical Treatments for Early Gastric Cancer Patients Based on Heterogeneous Multicriteria Group Decision-Making. Symmetry, 10(6), 223.

Liu, H.-W., & Wang, G.-J. (2007). Multi-criteria decision-making methods based on intuitionistic fuzzy sets. European Journal of Operational Research, 179(1), 220-233.

Liu, P., Rani, P., & Mishra, A.R. (2021). A novel Pythagorean fuzzy combined compromise solution framework for the assessment of medical waste treatment technology, Journal of Cleaner Production 292, https://doi.org/10.1016/j.jclepro.2021.126047.

Luo, X., & Wang, X.Z. (2017). Extended VIKOR Method for Intuitionistic FuzzyMultiattribute Decision-Making Based on a New Distance Measure. MathematicalProblemsinEngineering,ArticleID 4072486,https://doi.org/10.1155/2017/4072486.

Lutz, B. J., & Bowers, B. J. (2000). Patient-centered care: understanding its interpretation and implementation in health care. Research and Theory for Nursing Practice, 14(2), 165-183.

Ma, Y.-X., Wang, J.-Q., Wang, J. & Wu, X.-H. (2017). An interval neutrosophic linguistic multi-criteria group decision-making method and its application in selecting medical treatment options. Neural Computing and Applications, 28(9), 2745-2765.

Malekpoor, H., Mishra, N. & Kumar, S. (2022). A novel TOPSIS–CBR goal programming approach to sustainable healthcare treatment. Annals of Operations Research, 312, 1403-1425.

Mishra, A. R., & Rani P. (2021). Assessment of sustainable third party reverse logistic provider using the single-valued neutrosophic combined compromise solution framework. Cleaner and Responsible Consumption, 02, https://doi.org/10.1016/j.clrc.2021.100011.

Mishra, A. R., Rani, P., Saha, A., Hezam, I.M., Pamucar, D., & Marinivic, M. (2022a). Assessing the Adaptation of Internet of Things (IoT) Barriers for Smart Cities' Waste Management Using Fermatean Fuzzy Combined Compromise Solution Approach. IEEE Access, 10, 37109-37130.

Mishra, A. R., Rani, P., Cavallaro, F., & Mardani, A (2022b). A similarity measure-based Pythagorean fuzzy additive ratio assessment approach and its application to multicriteria sustainable biomass crop selection. Applied Soft Computing, 125, 109201, https://doi.org/10.1016/j.asoc.2022.109201

Mishra, A. R., Chen, S.-M., & Rani, P. (2022c). Multi-attribute decision making based on Fermatean hesitant fuzzy sets and modified VIKOR method, Information Sciences, 607, 1532–1549.

Mishra, A.R., Kumari, R. & Sharma, D. (2019). Intuitionistic fuzzy divergence measurebased multi-criteria decision-making method. Neural Computing and Applications, 31, 2279-2294.

Mishra, A.R., Singh, R.K. & Motwani, D. (2019a). Multi-criteria assessment of cellular mobile telephone service providers using intuitionistic fuzzy WASPAS method with similarity measures. Granular Computing, 04, 511-529.

Montes, I., Pal, N.R., Janiš, V. & Montes, S. (2015). Divergence measures for intuitionistic fuzzy sets. IEEE Transactions On Fuzzy Systems, 23(2), 444-456.

Narang, M., Joshi, M. C., Bisht, K., & Pal, A. (2022). Stock portfolio selection using a new decision-making approach based on the integration of fuzzy CoCoSo with Heronian mean operator. Decision Making: Applications in Management and Engineering, 5(1), 90-112.

Pal, N.R. (1993). Some new information measures for fuzzy-sets. Information Sciences, 67(3), 209-228.

Parkash, O., & Kumar, M. (2011). Two new symmetric divergence measures and information inequalities. International Journal of Mathematics and Applications, 4, 165-179.

Pelzang, R. (2010). Time to learn: understanding patient-centred care. British journal of nursing, 19(14), 912-917.

Rahman, K. (2022). Decision-Making Problem Based on Confidence Intuitionistic Trapezoidal Fuzzy Einstein Aggregation Operators and Their Application. New Mathematics and Natural Computation 18(1), 219-250.

Rani, P., Mishra, A.R., Ansari, M.D., & Ali, J. (2021). Assessment of performance of telecom service providers using intuitionistic fuzzy grey relational analysis framework (IF-GRA). Soft Computing, 25, 1983-1993.

Rani, P., & Mishra, A.R. (2020). Novel single-valued neutrosophic combined compromise solution approach for sustainable waste electrical and electronics equipment recycling partner selection. IEEE Transactions of Engineering Management, https://doi.org/10.1109/TEM.2020.3033121.

Rani, P., Mishra, A. R., & Mardani A. (2020), An extended Pythagorean fuzzy complex proportional assessment approach with new entropy and score function: Application in pharmacological therapy selection for type 2 diabetes, Applied Soft Computing, 94, 106441, https://doi.org/10.1016/j.asoc.2020.106441.

Rudnik, K., Bocewicz, G., Kucińska-Landwójtowicz, A., & Czabak-Górska, I. D. (2021). Ordered fuzzy WASPAS method for selection of improvement projects. Expert Systems with Applications, 169, https://doi.org/10.1016/j.eswa.2020.114471.

Shang, X.-G., & Jiang, W.-S. (1997). A note on fuzzy information measures. Pattern Recognition Letters, 18(5), 425-432.

Son, L. H., Ngan, R. T., Ali, M., Fujita, H., Abdel-Basset, M., Giang, N. L., Manogaran, G., & Priyan, M. K. (2020). A New Representation of Intuitionistic Fuzzy Systems and Their Applications in Critical Decision Making. IEEE Intelligent Systems 35(1), 6-17.

Stanujkić, D., & Karabašević, D. (2018). An extension of the WASPAS method for decision-making problems with intuitionistic fuzzy numbers: a case of website evaluation. Operational Research in Engineering Sciences: Theory and Applications, 1(1), 29-39.

Szmidt, E. & Kacprzyk, J. (2001). Intuitionistic fuzzy sets in some medical applications. In: International Conference on Computational Intelligence (pp. 148-151): Springer.

Szmidt, E. & Kacprzyk, J. (2004). A similarity measure for intuitionistic fuzzy sets and its application in supporting medical diagnostic reasoning. In: L. Rutkowski, J. Siekmann, R. Tadeusiewicz & L.A. Zadeh, Artificial Intelligence and Soft Computing - Icaisc 2004 (Vol. 3070, pp. 388-393).

Tavana, M., Shaabani, A., Caprio, D. D., & Bonyani, A. (2021). An integrated group fuzzy best-worst method and combined compromise solution with Bonferroni functions for supplier selection in reverse supply chains. Cleaner Logistics and Supply Chain, 2, https://doi.org/10.1016/j.clscn.2021.100009.

Thokala, P., Devlin, N., Marsh, K., Baltussen, R., Boysen, M., Kalo, Z., Longrenn, T., Mussen, F., Peacock, S., Watkins, J., & Ijzerman, M. (2016). Multiple criteria decision analysis for health care decision making—An introduction: Report 1 of the ISPOR MCDA emerging good practices task force. Value in Health, 19(1), 1-13.

Torğul, B., Demiralay, E., & Paksoy, T. (2022). Training aircraft selection for department of flight training in fuzzy environment. Decision Making: Applications in Management and Engineering, 5(1), 264-289.

Vahdani, B., & Hadipour, H. (2011). Extension of the ELECTRE method based on interval-valued fuzzy sets. Soft Computing, 15(3), 569-579.

Vlachos, I.K., & Sergiadis, G.D. (2007). Intuitionistic fuzzy information–applications to pattern recognition. Pattern Recognition Letters, 28(2), 197-206.

Wang, C.-Y., & Chen, S.-M. (2018). A new multiple attribute decision making method based on linear programming methodology and novel score function and novel accuracy function of interval-valued intuitionistic fuzzy values. Information Sciences, 438, 145-155.

Wei, P., & Ye, J. (2010). Improved intuitionistic fuzzy cross-entropy and its application to pattern recognitions. In: 2010 IEEE International Conference on Intelligent Systems and Knowledge Engineering (pp. 114-116): IEEE.

Wen, Z., Liao, H., Zavadskas, E. K., & Al-Barakati, A. (2019). Selection third-party logistics service providers in supply chain finance by a hesitant fuzzy linguistic combined compromise solution method. Economic Research-Ekonomska Istraživanja, 32(1), 4033-4058.

Xiao, F. (2018). A novel multi-criteria decision making method for assessing healthcare waste treatment technologies based on D numbers. Engineering Applications of Artificial Intelligence, 71, 216-225.

Xiao, F. (2019). Multi-sensor data fusion based on the belief divergence measure of evidences and the belief entropy. Information Fusion, 46, 23-32.

Xu, Z.S. (2007). Intuitionistic fuzzy aggregation operators. IEEE Trans Fuzzy Syst., 15(6), 1179-1187.

Yager, R.R. (2004). OWA aggregation over a continuous interval argument with applications to decision making. Ieee Transactions on Systems Man and Cybernetics Part B-Cybernetics, 34(5), 1952-1963.

Yazdani, M., Wen, Z., Liao, H., Banaitis, A., & Turskis, Z. (2019b). A grey combined compromise solution (CoCoSo-G) method for supplier selection in construction management", Journal of Civil Engineering and Management, 25(8), 858-874.

Yazdani, M., Zarate, P., Zavadskas, E. K., & Turskis, Z. (2019a). A combined compromise solution (CoCoSo) method for multi-criteria decision-making problems", Management Decision, 57(9), 2501-2519.

Zadeh, L.A. (1965). Fuzzy sets. Information and control, 8(3), 338-353.

Zeng, S., Chen, S.-M., & Kuo, L.-W. (2019). Multiattribute decision making based on novel score function of intuitionistic fuzzy values and modified VIKOR method. Information Sciences, 488, 76-92.



© 2023 by the authors. Submitted for possible open access publication under the terms and conditions of the Creative Commons Attribution (CC BY) license (http://creativecommons.org/licenses/by/4.0/).